

	BREAKFAST	SNACK	LUNCH	SNACK	DINNER	DRINKS
MONDAY	Chia smoothie breakfast pot	Baba ganoush with quinoa crackers	Summer chickpea salad	Soaked nuts, serve of fresh fruit	Courgetti chicken noodles	2 litres water Vitamin water Herbal tea
TUESDAY	Chia smoothie breakfast pot	Baba ganoush with quinoa crackers	Leftover courgetti chicken noodles	Soaked nuts, serve of fresh fruit	Squash and chickpea curry with brown rice	2 litres water Vitamin water Herbal tea
WEDNESDAY	Chocolate banana smoothie with chia seeds and nuts	Baba ganoush with quinoa crackers	Leftover squash and chickpea curry with brown rice	Soaked nuts, serve of fresh fruit	Mixed green salad with steak and paprika aioli	2 litres water Vitamin water Herbal tea
THURSDAY	Chocolate banana smoothie with chia seeds and nuts	Roasted spicy chickpeas and a piece of fruit	Leftover green salad with steak and paprika aioli	Cacao and brazil nut energy bal	Quinoa and chickpea salad with pomegranate and mint	2 litres water Vitamin water Herbal tea
FRIDAY	Chocolate banana smoothie with chia seeds and nuts	Roasted spicy chickpeas and a piece of fruit	Leftover quinoa and chickpea salad with pomegranate and mint	Cacao and brazil nut energy bal	Warm salmon, kale, sesame and ginger salad	2 litres water Vitamin water Herbal tea
SATURDAY	Best banana healthy pancakes topped with berries	Roasted spicy chickpeas and a piece of fruit	Leftover warm salmon, kale, sesame and ginger salad	Cacao and brazil nut energy bal	Super liver detoxifying pasta	2 litres water Vitamin water Herbal tea
SUNDAY	Spinach tomato and chickpea frittata	Roasted spicy chickpeas and a piece of fruit	Leftover super liver detoxifying pasta	Cacao and brazil nut energy bal	Kale and chicken Caesar salad	2 litres water Vitamin water Herbal tea

## STORE CUPBOARD LIST

Here are all the store cupboard essentials you'll need for the four weeks. you most likely have some of these items, and if you don't there all really good and useful items to have in the cupboard for future

255G OUINOA **50G SHREDDED COCONUT** 2 SERVES BROWN RICE **1 TSP BAKING POWDER** 135G OATS 1/4 TSP CHILLI POWDER 100G PASTA, WHOLEMEAL 2 TSP SEA SALT 85G FLAX SEED 3.5 TSP CUMIN 1.5 TBSP SESAME SEEDS 2 TSP CINNAMON 7 TBSP CHIA SEEDS 1/4 TSP ALL SPICE 1 TBSP SUNFLOWER SEEDS 1 TSP MARJORAM 50G CASHEW NUTS 1 TSP GROUND CORIANDER 60G BRAZIL NUTS **1 TSP TURMERIC** 1 TBSP PINE NUTS 1/2 TSP CHILLI FLAKES 2 TBSP FISH SAUCE 1/8 TSP SMOKED PAPRIKA 350ML OLIVE OIL 5 ARTICHOKE HEARTS 65ML SESAME OIL 1250G CHICKPEAS, TIN WEIGHT 200ML VEGETABLE STOCK 1/2 CAN GARBANZO BEANS **1 TSP TOMATO PUREE** 1/2 TSP WET MUSTARD **1 TSP TAMARI** 1 TBSP APPLE CIDER VINEGAR 200ML COCONUT MILK 2 TBSP TAHINI **5 TBSP ALMOND BUTTER** 5 MEDJOOL DATES 150ML HONEY 1 TBSP CACAO POWDER 1 VANILLA POD **1.5TBSP VANILLA EXTRACT** 2 TBSP MAPLE SYRUP **3 TBSP COCONUT OIL** 

# FRESH INGREDIENTS LIST

**3 COURGETTES** 1 AUBERGINE 1 CARROT 1/2 BUTTERNUT SQUASH 1/2 BUNCH CELERY 2 ONION 1 RED ONION 1 SHALLOT 6 SPRING ONIONS 2 BULBS GARLIC 3" PIECE GINGER 4 LEMON 7 SERVES FRESH FRUIT MEAT, FISH, EGGS, DAIRY 2 SALMON FILLETS 300G CHICKEN BREAST 2 RIB FYF STFAK **3 ANCHOVIES** 50G HALLOUMI 25G FFTA CHEESE 1 TBSP PARMESAN 5 EGGS 150G CHINESE CABBAGE 280G KALE 2 HANDFULS ROCKET

100G MIXED SALAD GREENS 120G SPINACH 100G SPRING GREENS 10G MINT LARGE BUNCH CORIANDER SPRIG ROSEMARY 1 AVOCADO **3 TOMATOES** PUNNET CHERRY TOMATOES 3 RED CHILLI 1 CUCUMBER 1 RED BELL PEPPER 85G POMEGRANATE SEEDS 250G MIXED BERRIES 5 BANANAS 2 I IMF 650ML NUT MILK



## CHIA SMOOTHIE BREAKFAST POTS

250ML OF NUT MILK 1/2 FRESH VANILLA POD 2 TBSP CHIA SEEDS 1 TBSP MAPLE SYRUP 100G MIXED BERRIES (BLUEBERRIES AND RASPBERRIES WORK WELL!) 1/2 SMALL BANANA

## MAKES TWO PORTIONS, REFRIGERATE FOR NEXT DAY.

Scrape out the seeds of your vanilla pod into a bowl, then add the chia seeds and maple syrup. Stir then add 200ml of the milk. Pour into a glass and refrigerate for 3 hours minimum (but preferably overnight so that the chia has time to expand and set).

When it is ready, blend the fruit (leave a couple out for decorating at the end), with the banana and the rest of the milk to make a smoothie. Pour this on top of your chia mixture and decorate with the remaining fruit.



# BABA GANOUSH WITH QUINOA CRACKERS

1/2 CUP FLAX SEED
1/3 CUP WATER
1/2 CUP QUINOA (OR QUINOA FLOUR)
1/2 TSP SEA SALT
1/2 TSP BAKING POWDER
1 TBSP OLIVE OIL
1 SPRIG OF FRESH ROSEMARY, CHOPPED FINELY
1 TBSP SUNFLOWER SEEDS

## MAKES THREE PORTIONS, DIVIDE AND STORE IN AIRTIGHT CONTAINER

Preheat the oven to 180 C. Line a baking tray with greaseproof paper. Soak the flax seeds for 15 minutes. Meanwhile if using quinoa grains, then using a grinder, grind into a flour consistency. Mix the soaked flax seeds with the quinoa flour (or ground flour). Add the baking powder, salt, olive oil, sunflower seeds and rosemary.

Spread the mixture onto your baking tray so it is a thin flat layer, covering the tray. Put it in the oven to cook for about 15 minutes, then take it out and carefully turn it over.

At this point you can cut it into squares, using a pizza cutter. Put it back in the oven for about another 5 minutes, or until it is crispy, taking care it doesn't burn. Don't worry if your squares break up a bit, it tastes great whatever the shape! Serve with baba ganoush!



## BABA GANOUSH

1 AUBERGINE (GRILLED UNTIL SOFT AND VERY SLIGHTLY BLACKENED, BUT NOT BURNT!) 1/2 LEMON 1 TBSP TAHINI 1 GARLIC CLOVE 1-2 TBSP VIRGIN OLIVE OIL 1/4 TSP CHILLI POWDER (OPTIONAL)

#### MAKES THREE PORTIONS, DIVIDE AND STORE IN AIRTIGHT CONTAINER

Preheat the oven to 180C. Cut the aubergine lengthways. Drizzle with olive oil and bake for around 40 minutes, or until they have gone soft.

Leave to cool, then scoop out the flesh, discarding the skins. Place in a food processor with the garlic, tahini, lemon juice and olive oil. Season with salt and pepper. Blend until smooth.

Taste the dip. If it's not smooth enough then add some more olive oil. You may want to add a bit more lemon juice. If you prefer it with a bit of a kick then add a little chilli powder.





# SUMMER CHICKPEA SALAD

OLIVE OIL - 45G LEMON JUICE - 55G APPLE CIDER VINEGAR - 30G LEMON ZEST - 15G CHICKPEAS TINNED - 400G CHERRY TOMATOES - 10 CUCUMBER, CHOPPED - 1/2 RED BELL PEPPER, CHOPPED - 1/2 ONION, CHOPPED - 1 FRESH CHOPPED MINT LEAVES - HANDFUL PEPPER

## MAKES ONE PORTION.

In a medium bowl whisk the oil, lemon juice, vinegar, zest, cloves, salt, and pepper until well mixed.

Add the chickpeas, tomatoes, cucumber, bell pepper, onions, and mint. Serve immediately or store in the refrigerator. The salad tastes better the more time the beans have had a chance to marinate.

## SOAKED NUTS

400G NUTS OF YOUR CHOICE


## MAKE FOUR PORTIONS, PLACE IN AN AIRTIGHT CONTAINER IN THE FRIDGE

Dissolve tsps easaltina bowl of 2-3cups of filtered, warm water. Add your nuts (preferably organic). Make sure there is enough water to cover them about 2 inches.

Leave in a warm place, don't refrigerate and don't cover for atleast 7 hours, preferably overnight.

Oncesoakingtimeisreached, discard thewater (don't use this water asitcontains the enzyme inhibitors that you want to get rid of). Rinse your ingredients well.

They should keep in the fridge for 5-7 days.



## COURGETTI CHICKEN NOODLES

2 CHICKEN BREASTS 3 COURGETTES 1 LARGE CARROT, GRATED 15G FRESH CORIANDER, CHOPPED 150G CHINESE CABBAGE, WASHED AND SHREDDED FINELY. 1 TBSP SESAME SEEDS 1 TBSP OLIVE OIL SEA SALT AND GROUND BLACK PEPPER 1 TBSP CASHEW NUTS (OPTIONAL)

### DRESSING

2 TBSP LIME JUICE 2 TBSP OF FISH SAUCE 2 RED CHILLIES, DE-SEEDED AND CHOPPED INTO THIN RINGS 2 CLOVES GARLIC, CRUSHED 2 TBSP SESAME OIL 1 TBSP HONEY 4 SPRING ONIONS, CHOPPED 1" GINGER, GRATED

MAKES TWO PORTIONS, REFRIGERATE FOR NEXT DAY.

METHOD ON THE NEXT PAGE



# COURGETTI CHICKEN NOODLES

Pre-heat the oven to 180C and bake the chicken breasts in an oven proof dish for 25-30 minutes (until cooked through).

Meanwhile spiralise your courgettes (or use a julienne peeler) to make the noodles.

Heat olive oil in a large frying pan and add the courgette. Cook for a couple of minutes, tossing them regularly. Season with salt and pepper, they should be softened, but still have bite.

To make the dressing, add the sesame oil and fish sauce into a pan to warm, add the other ingredients, stir and warm through for a couple of minutes. Once the chicken is cooked, cut it into small bite size pieces.

Put the courgetti into a large bowl, add in the cabbage & carrot and mix. Add in the chicken.

Drizzle over the dressing and mix, sprinkle over and the sesame seeds. Scatter over the chopped coriander and cashew nuts to serve.



# ROASTED SQUASH AND CHICKPEA CURRY WITH CAULIFLOWER RICE

SQUASH, PEELED, DICED CUBES - <sup>1</sup>/<sub>2</sub> RED CHILLI FINELY CHOPPED - <sup>1</sup>/<sub>2</sub> ONION, DICED - 1 RED PEPPER, DICED - 1 CLOVE GARLIC, CHOPPED - 1 CORIANDER SEEDS - 5G CUMIN SEEDS - 5G FENNEL SEEDS - 5G CHICKPEAS TINNED - 200G VEGETABLE STOCK - 250ML OLIVE OIL - 30G FRESH BABY SPINACH - 30G GINGER GRATED - 15G BAY LEAF - 1 SALT AND PEPPER

## MAKES TWO PORTIONS, DIVIDE INTO AIRTIGHT CONTAINER AND REFRIGERATE

Pre-heat the oven to 180C, Place the squash in a large roasting tin, sprinkle over the spices, a tablespoon of olive oil and a pinch of salt. Roast for 20-30 minutes, until softened.

Meanwhile in a large pan, add a tablespoon of olive oil, once hot, add the onions, peppers, chilli and garlic and a pinch of salt. Sweat them with the lid on, stirring occasionally for about ten minutes.

Add the squash when ready, bay leaf, stock and tinned tomatoes, and cook for thirty minutes. Add the spinach for the last couple of minutes. Serve with brown rice or cauliflower rice.



# CHOCOLATE BANANA SMOOTHIE WITH CHIA SEEDS & NUTS

1/4 CUP UNSWEETENED ALMOND MILK 2 TSPS HONEY 1/4 AVOCADO 1 TBSP ALMOND BUTTER 1/2 TSP VANILLA EXTRACT 1 TBSP CHIA SEEDS

## MAKE FRESH EACH DAY.

1 BANANA

Place all your ingredients in a blender and blend until smooth (but still needs some body – like a thick shake).

Pour into a bowl and top with chopped nuts.



# MIXED GREEN SALAD WITH STEAK AND PAPRIKA AIOLI

2 RIB EYE STEAKS


1 TSP COCONUT OIL 100G OF MIXED BABY SPINACH, ROCKET & WATERCRESS, WASHED SEA SALT GROUND BLACK PEPPER 1 RED ONION, CUT INTO CHUNKY LENGTHS 30G CASHEW NUTS (OPTIONAL)

## **INGREDIENTS FOR THE PAPRIKA AIOLI**

1 LARGE EGG YOLK 1/2 TSP SALT 1 LARGE LEMON, JUICED – ADD LITTLE BY LITTLE TO TASTE 1/8 TSP SMOKED PAPRIKA 2 CLOVES GARLIC, MINCED 1/2 TSP WET MUSTARD, WHOLE GRAIN OR SMOOTH FRESHLY GROUND BLACK PEPPER 200ML OLIVE OIL.


MAKES TWO PORTIONS. REFRIGERATE AND USE OVER THE NEXT TWO DAYS

METHOD ON THE NEXT PAGE



# MIXED GREEN SALAD WITH STEAK AND PAPRIKA AIOLI

Whisk together the egg yolk and mustard in a bowl.Very slowly add the oil, mixing as you go as it thickens, then add the lemon juice slowly (just add half to start with).The mixture should leave trails when you put a spoon into it.Add the garlic, seasoning and paprika.Taste and add the rest of the lemon juice if required.



## ROASTED SPICY CHICKPEAS

CHICKPEAS TINNED - 400G OLIVE OIL 10G MARJORAM DRIED - 5G ALLSPICE GROUND - 4G CUMIN GROUND - 10G SALT

## MAKES FOUR PORTIONS. REFRIGERATE AND USE OVER THE NEXT-FOUR DAYS

Preheat oven to 230 degrees centigrade (gas mark 8). Blot the chickpeas to absorb the moisture. Place in a mixing bowl and add the oil, spices and salt, toss until they are covered with the spice mix. Spread over a baking tray and bake for about 20 minutes until they are crunchy. Leave to cool before eating.

"These roasted spicy chickpeas are crunchy, moreish and a great way of upping your fibre and getting some plant-based nutrient density into your diet. Chickpeas are packed with protein (an average can contains a whopping 16 – 17g of plant protein) as well as iron, calcium, magnesium and ton's of fibre."



## CACAO AND BRAZIL NUT ENERGY BALLS

5 MEDJOOL DATES (PITS REMOVED) 45G OATS 60G BRAZIL NUTS 2 TBSP NUT BUTTER 1 TBSP RAW CACAO POWDER 50G SHREDDED COCONUT 1 TSP CINNAMON PINCH OF SALT

## DIVIDE IN IN TO FOUR PORTIONS, USE AN AIRTIGHT CONTAINER AND PLACE IN THE FRIDGE

Blitz ingredients in a food processor adding a little water, if needed to form a dough.

Roll into balls and then roll in cacao powder, coconut/ seeds/crushed nuts.





# QUINOA AND CHICKPEA SALAD WITH POMEGRANATE AND MINT

1/2 LEMON, JUICE
1/2 A LARGE SHALLOT, MINCED
1 GARLIC CLOVE, MINCED
1 TSP SALT, DIVIDED
1/2 TSP FRESHLY GROUND PEPPER, DIVIDED
170G QUINOA, COOKED
1 STALK CELERY, DICED INTO 1/4 INCH PIECES
85G POMEGRANATE SEEDS
400G CHICKPEAS, CAN, DRAINED

# MAKES TWO PORTIONS. REFRIGERATE AND USE OVER THE NEXT TWO DAYS

In a large bowl, combine the lemon juice, shallot, garlic, 1/2 teaspoon salt and 1/4 teaspoon pepper and let stand while you put the rest of the dish together.

Add the quinoa, chickpeas, celery, pomegranate, and mint. Toss together. Taste for seasoning and add remaining salt and pepper, or maybe lemon juice, if needed.

Serve at room temperature or place in an airtight container and refrigerate until ready to serve. If serving from the refrigerator, let it sit for a few minutes to shake off the chill – this salad is best at room temp.

# WARM SALMON, KALE, SESAME AND GINGER SALAD

## 2 SALMON FILLETS

2 SPRING ONIONS, CHOPPED 180G KALE, STEMS TRIMMED AND CHOPPED FINELY 50G SPRING GREENS, STEMS TRIMMED AND CHOPPED FINELY 1/2 TBSP SESAME SEEDS

#### FOR THE DRESSING

25ML SESAME OIL 1/4 TSP DRIED CHILLI FLAKES

# MAKES TWO PORTIONS. REFRIGERATE AND USE OVER THE NEXT TWO DAYS

Preheat the oven to 200C. Place the salmon on foil in a baking tray and season. Loosely wrap the foil to form a parcel around salmon and bake for 12- 15minutes until cooked through but still juicy. Meanwhile chop the onions, kale and greens and place in large bowl.

Make the dressing by mixing all ingredients together in a small bowl or jar.

Once the salmon is cooked, cut into small chunks and mix with the greens, kale & spring onions.

Sprinkle over the sesame seeds add the dressing and mix.



# BEST BANANA HEALTHY PANCAKES

90G OATS (GRIND TO FLOUR IN A GOOD PROCESSOR OR USE SHOP BOUGHT OAT FLOUR) 60ML ALMOND MILK 1 BANANA (MASHED) 1 TSP CINNAMON PINCH SALT 1⁄2 TSP BAKING POWDER 2 EGGS (ORGANIC & FREE RANGE) COCONUT OIL (FOR FRYING) TOPPINGS:

FRESH BERRIES, BANANA.

## **MAKES TWO PORTIONS**

Mix the dry ingredients together and wet the ingredients together in separate bowels.

Add wet to dry and mix well.

Leave to stand while you heat coconut oil in a non-stick pan over medium heat. Add small ladle full of batter to pan and cook for couple of minutes on each side until slightly browned.

Add toppings of choice.



## SUPER LIVER DETOXIFYING PASTA

100G WHOLEMEAL OR GLUTEN FREE PASTA 4-5 PIECES GRILLED ARTICHOKE IN OLIVE OIL, CHOPPED 50G HALLOUMI CHEESE, DICED 60G ROCKET 1 TBSP PINE NUTS, GRILLED LIGHTLY 1 TBSP OLIVE OIL 1/4 TSP CHILLI FLAKES 1 CLOVE OF GARLIC 1 SMALL PINCH OF SALT

#### MAKE TWO PORTIONS. FREZZE LEFTOVERS.

Add pasta to boiling water in a pan.

Make a bed of rocket in a pasta bowl, add chopped artichokes.

Grill the Halloumi pieces until they just start to turn brown. Then lightly grill the pine nuts (use a dry frying pan, no oil). Once pasta is cooked to al dente drain and place empty pan back on hob. Add olive oil, chilli flakes and the garlic. Before the garlic starts to brown add the cooked pasta and toss. Add a pinch of salt.

Lay the pasta on top of the leaves and artichokes. Top with the Halloumi cubes and pine nuts.





# CABBAGE, FENNEL & WATERCRESS SALAD

50G GREEN CABBAGE, THINLY SLICED 50G RED CABBAGE, THINLY SLICED 1/2 FENNEL, THINLY SLICED 50G WATERCRESS 3 SPRING ONIONS, FINELY SLICED 1 SMALL GREEN APPLE, THINLY SLICED 2 TBSP LEMON JUICE 1/2 TSP MUSTARD (MILD) 1 TBSP OLIVE OIL PINCH CRACKED BLACK PEPPER

## MAKES TWO PORTION. , REFRIGERATE FOR NEXT DAY.

Combine cabbage, fennel, watercress, spring onions and apple in a large bowl. In a separate bowl or jar, combine the lemon juice, olive oil, cracked black pepper and mustard. Pour dressing over salad and toss well to combine.

## SPINACH, TOMATO AND CHICKPEA FRITTATA

2 EGGS 1/4 ONION, DICED 100G FRESH SPINACH 1/2 TSP CUMIN PINCH CAYENNE PEPPER SALT AND PEPPER 1 TBSP OLIVE OIL 25G FETA CHEESE 50G CHICKPEAS, TINNED 1 CLOVES GARLIC, FINELY CHOPPED 4 CHERRY TOMATOES 200ML WATER

#### MAKES ONE PORTION.

Heat the oil in a large saucepan over a medium heat. Add the onion and garlic and cook until softened. Add the chickpeas and spices and cook for a further 2 minutes, add a little more oil if needed. Add the tomatoes and cook for about 10 minutes until softened Add in the spinach and cover with a lid so it wilts. If necessary add a couple of tablespoons of water.

This will only take a couple of minutes.

With a spatula make space in the mixture for the eggs and crack an egg into each one.

Season and cook for around 7 minutes depending on how runny you like them but making sure the whites are cooked.

Crumble over the feta cheese and serve or place in a hot oven for a few minutes to bake.



# KALE AND CHICKEN CAESAR SALAD

100G KALE, SHREDDED, WITH STEMS CUT OUT. 50G SPRING GREENS, SHREDDED AND NO STEMS 3 ANCHOVIES 100G COOKED CHICKEN, CUT INTO THIN STRIPS 1 TBSP PARMESAN SHAVINGS

## DRESSING

2 TBSP OLIVE OIL 2 TSPS TAHINI 1 TBSP LEMON JUICE 1 TSP TAMARI 1 CLOVE GARLIC, CRUSHED PINCH SEA SALT

## **MAKES ONE PORTION**

Whisk all the ingredients together.

Mix the kale spring greens in a bowl with the chicken and drizzle over the dressing.

Sprinkle over the parmesan dressings and place the anchovies on top.





COPYRIGHT © 2019 Rosie Letts Nutrition

Roje Left

